250 SERIES

CLICK TO PREVIEW COLORS

FRONT OPEN

PRODUCT DIMENSIONS

Width	29 ^{4/8} in.	74.93cm
Height	66 ^{3/8} in.	168.5cm
Depth	30 ^{6/8} in.	78.1cm
Height Excluding Hinge	66 ^{3/8} in.	168.5cm
Depth Excluding Doors	27 ^{7/8} in.	70.8cm
Depth With Doors Open 90°	58 ^{3/8} in.	148.27cm
Weight	163 lbs.	73.9 Kg
Capacity	18.16 Cu. Ft.	514.2L

ADDITIONAL SPECS

13.88 Cu. Ft. Refrigeration Capacity 4.28 Cu. Ft. Freezer Capacity **3 Glass Shelves** No. of Shelves Yes

Freestanding

120V~60Hz Rated Voltage

Reversible Hinge Yes Warranty Terms 1 Year **Energy Star** Yes Certfication UL **ADA Compliant** Yes

DETAIL



FEATURES:



temperature control, and keep your food crisp.



LED LIGHTING

White LED provides a more aesthetic look inside your fridge and limited energy consumption.



REVERSIBLE HINGE

Allows the door to open from the left or right depending on your needs.

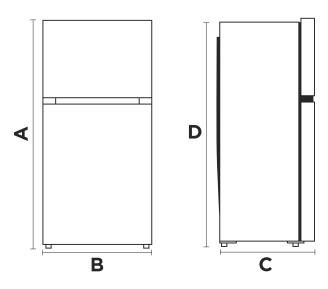


NO FROST DESIGN

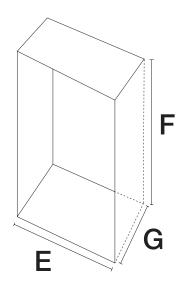
Prevents frost build-up on the inner walls eliminating the need for periodic manual defrosting.

INSTALLATION GUIDE

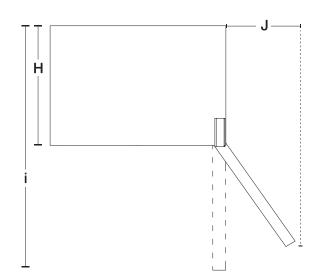
PRODUCT DIMENSIONS



CUT-OUT DIMENSIONS



PLANNED DIMENSIONS



POINT	DESCRIPTION	INCHES	СМ
Α	Actual Height	66 3/8	168.5
В	Actual Width	29 4/8	59.4
С	Actual Depth	30 6/8	78.1
D	Height Excluding Hinge	66 3/8	168.5
E	Cut-Out Width	30 6/8	78.1
F	Cut-Out Height	67 5/8	171.7
G	Cut-Out Depth	29 1/8	73.9
Н	Depth Excluding Doors	27 7/8	70.8
1	Depth with Doors Open 90°	58 3/8	125.4

Spec sheets are subject to change without notice. For further questions and more detailed information,