# 250 SERIES

**FRONT OPEN** 

**DETAIL** 





### PRODUCT DIMENSIONS

Width	35 <sup>15/16</sup> in.	91.2cm
Height	70 <sup>5/16</sup> in.	178.5cm
Depth	28 <sup>5/16</sup> in.	71.9cm
Height Excluding Hinge	70 <sup>5/16</sup> in.	178.5cm
Depth Excluding Doors	24 in.	60.9cm
Depth With Doors Open 90°	43 <sup>6/16</sup> in.	110.1cm
Weight	251 lbs.	113.8 kg
Capacity	21.6 cu. ft.	611.6L

## **ADDITIONAL SPECS**

13.9 cu. ft. Refrigerator Capacity 7.68 cu. ft. Freezer Capacity 2 Glass Shelves No. of Shelves Stainless Steel **Available Colors** Yes

Freestanding

115 Volts/60 Hz Rated Voltage

No Reversible Hinge 2 Years Warranty Terms No **Energy Star** UL Certification No ADA Compliant

# **FEATURES:**



#### **NO FROST**

Prevents frost build-up on the inner walls eliminating the need for periodic manual defrosting.



#### **CONVERTIBLE ZONE**

A flexible temperature zone can be adjusted from fresh foods to full freeze temperatures.



### **OPEN DOOR ALARM**

Alerts you promptly to conserve energy and prevent risk of spoiled food items.

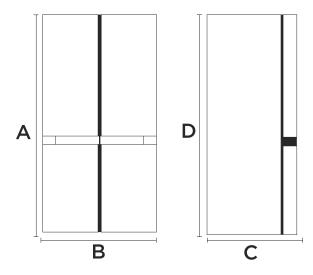


#### BUILT-IN ICE MAKER

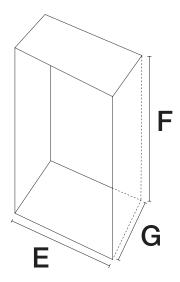
A convenient built-in ice maker delivers pounds of ice in a dedicated freezer bin.

# INSTALLATION GUIDE

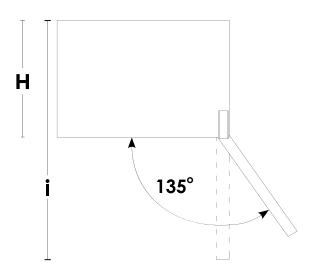
PRODUCT DIMENSIONS



CUT-OUT DIMENSIONS



PLANNED DIMENSIONS



POINT	DESCRIPTION	INCHES	СМ
Α	Actual Height	<b>70</b> 5/16	178.5
В	Actual Width	<b>35</b> 15/16	91.2
С	Actual Depth	28 5/16	71.9
D	Height Excluding Hinge	<b>70</b> 5/16	178.5
E	Cut-Out Width	<b>36</b> 8/16	92.7
F	Cut-Out Height	<b>72</b> 5/16	183.6
G	Cut-Out Depth	26	66
Н	Depth Excluding Doors	24	60.9
1	Depth with Doors Open 90°	<b>43</b> 6/16	110.1

Spec sheets are subject to change without notice. For further questions and more detailed information, please visit www.forteappliances.com